Document Redaction with LibreOffice

By Muhammet Kara

Consultant Software Engineer
at Collabora Productivity

@muhamm3tkara






Muhammet Kara

Work

- Working on the core & UI
- Since Dec 2018
- Was @Pardus project before

Community

- LibreOffice certified developer
- Long-time GNOME contributor
- Member of The Document Foundation & the GNOME Foundation





What is Redaction, aka Sanitization?

"Redaction/Sanitization is the process of removing sensitive information from a document or other message, so that the document may be distributed to a broader audience."



Why?

Some of the reasons

- Unclassify the classified documents
- Privacy protection & data anonymization
- Prevent information leak in collaborative environments

• ...



Who?

Some of the possible users

- Government & military
- Public institutions
- Anyone who wants to share info without disclosing personal/private information
- Actually, this feature development was ordered by South Eastern Health & Social Care Trust (SEHSCT)



Process

Open a document in Writer/Calc

When you are ready to redact, click the redact button/menu

Redact the document in Draw

Export & share with the others



Technical Process

Convert the document into a metafile

• Spawn a new Draw instance

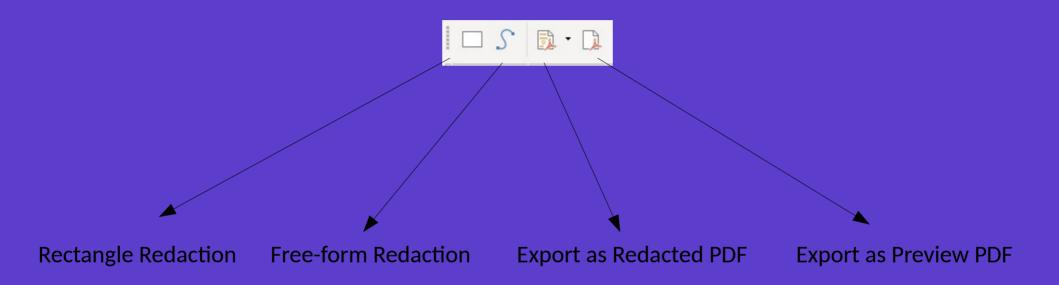
Insert the metafile into Draw

Open the Redaction toolbar

Flatten/pixelize document while exporting

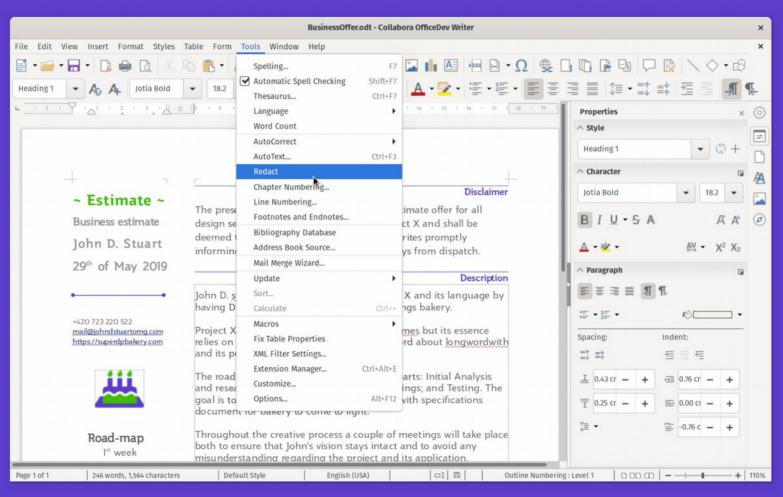
Redaction Toolbar





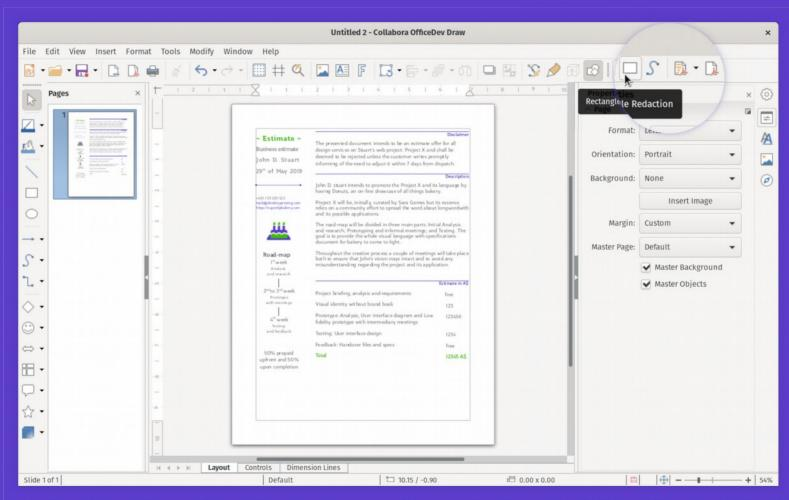






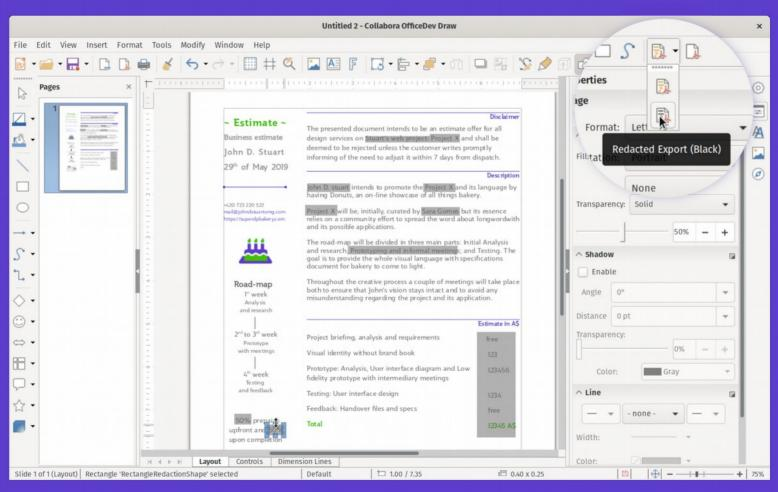






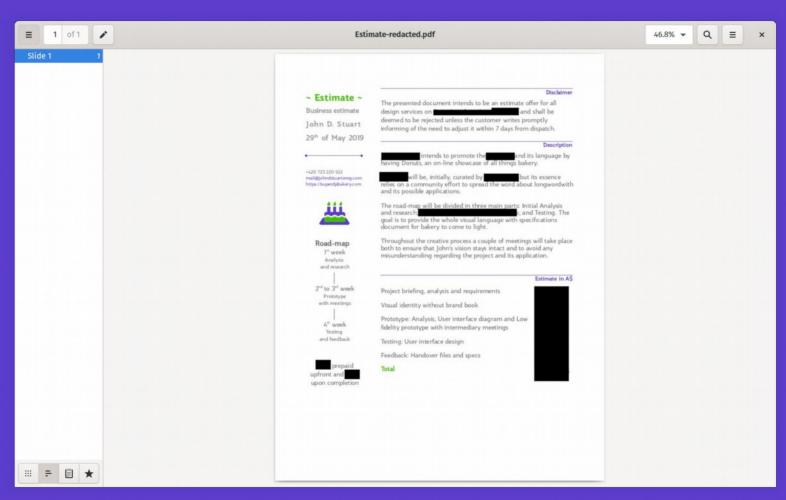






Final PDF







Automatic Redaction



Automatic Redaction?

Even more efficient redaction with:

- Allowing redaction target definition with ease
- Automatically redacting matching text
- Letting user to fine-tune and finish with manual redaction

• ...



Process

Open a document in Writer/Calc/Impress

Select Tools > Auto-Redact from the menu

Add/define targets in the Automatic Redaction dialog

Click OK, and let LibreOffice do its magic



Features

- Allows adding targets via a friendly dialog
- Guides user with informative messages
- Three different types of targets:
 - Text
 - Regex
 - Predefined
- Allows saving and loading targets to/from JSON files



Features (continued)

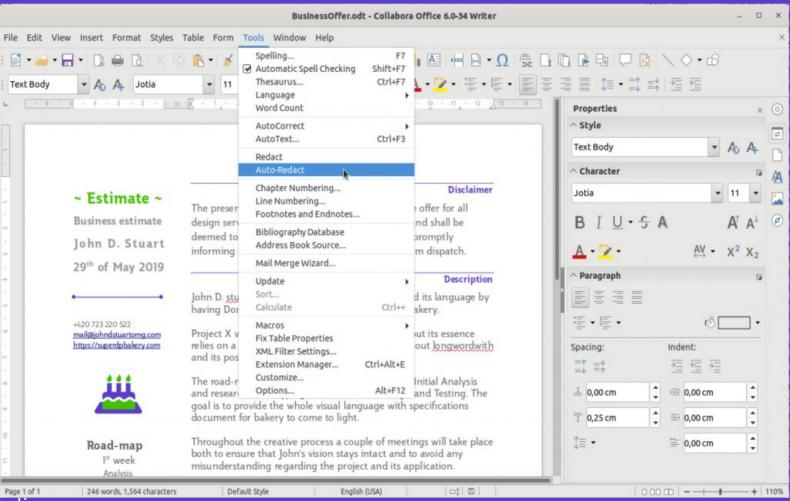
Dialog remembers last used targets

Can be chosen to redact case-sensitive or case-insensitive

Targets can be added/deleted/edited on the dialog

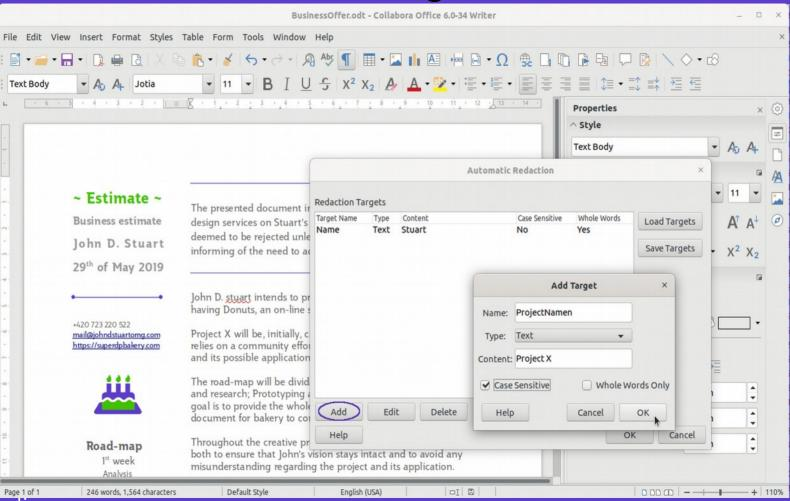
Select Auto-Redact





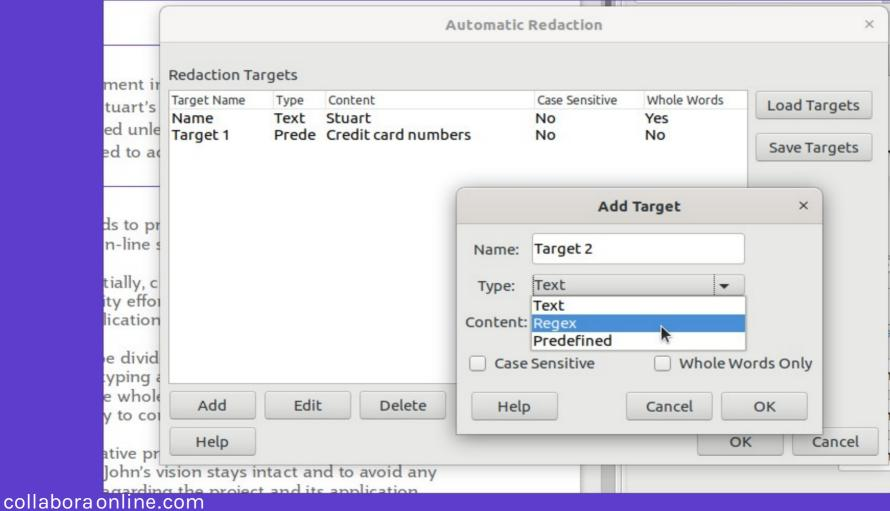
Add Targets





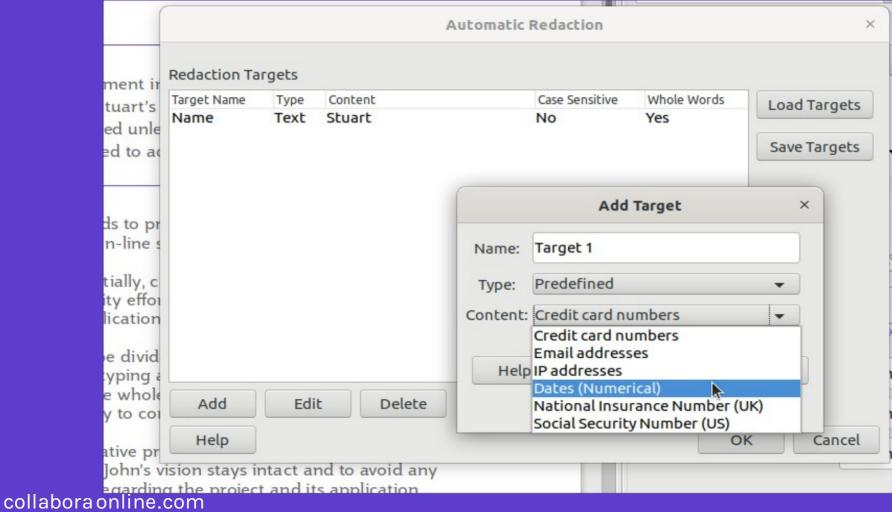






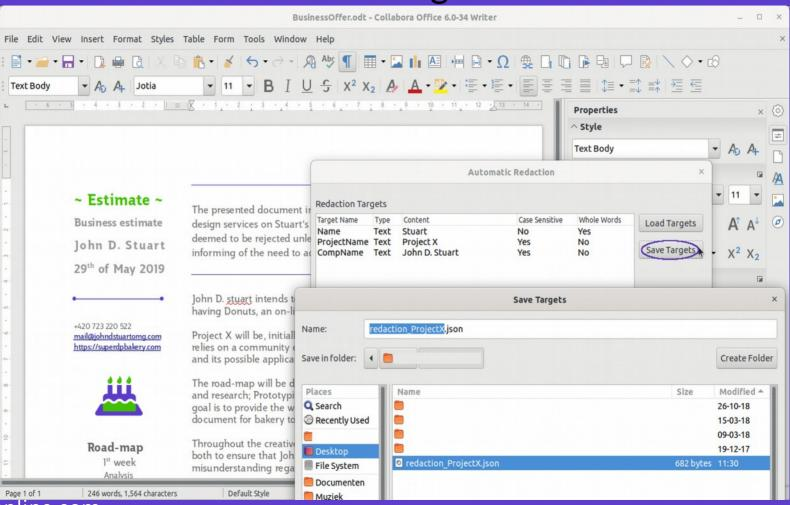






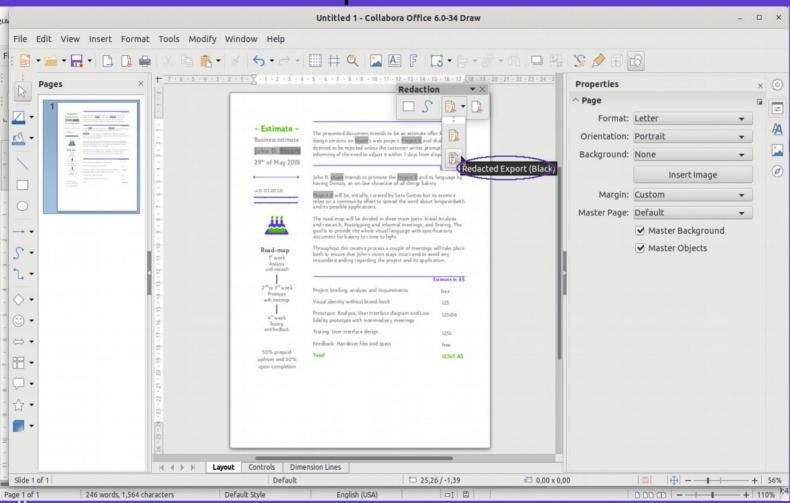






Finalize and Export as Redacted PDF







Availability

Manual Redaction

• LibreOffice 6.3

Automatic Redaction

LibreOffice master branch (→ 6.4)

Collabora Office 6.0 and 6.2 have both Manual and Automatic Redaction, available to Collabora customers.



We will be working on rough edges as they get discovered...



Thank you for listening!

... and thank you, South Eastern Health & Social Care Trust (SEHSCT) for funding this feature development!

By Muhammet Kara

@muhamm3tkara

muhammet.kara@collabora.com